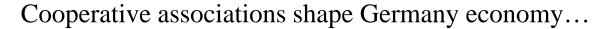


ORGANIZATION OF COOPERATIVE TRADING PROCESS AND COOPERATION BETWEEN COOPERATIVES AND THEIR MEMBERS /Example of Germany

ROLF SIELING DEULA- Nienburg



almost 100% of all farmers, gardeners, wine-makers....

90% of all bakers and butchers

75% of all retail salesmen

65% of all independent tax consultants

60% of all craftspeople

are members of a cooperative





Cooperative societies are ideal legal form



- **✓** Flexible formability of collective business activities
- ✓ Democratic cooperation: control of the association is kept by members according to the main principle, 1 person=1 vote

✓ Minimal financial risk for members

✓ Tax benefits alongside the payouts of the surplus to the members in the form of cooperative refund (they are invested in operating costs of the registered partnership)

Cooperative societies are ideal legal form



- ✓ Easy joining and withdrawal of members, credit balance transfer
- **✓** Translucid distribution of estates

✓ Responsibility of registered partnership is limited by cooperative estate

✓ Stable legal form – insolvency is less than 0,1% in the whole association

✓ State inspection, which is carried out with the form of year-end audit in the cooperative

Organization structure of the cooperative societies

DEULA NIENBURG

Management Committee

- Min. 1 person
- As a rule more than 20 members min. 2 executive directors

Reporting requirement

Control

Board or general meeting convenes the management committee

Board

- min. 3 persons
- optional, if ≤ 20 members

Convenes the board

General Meeting

A company, an entrepreneur or any citizen can become a member

The general meeting simplifies the management committee, accepts charter, distributes surpluses, etc.

Auditing association

New associations since 2004

	2004- 2008	2009	2010	2011	2012	2013	2014	Total
Energy sphere	21	23	29	56	44	38	12	223
Healthcare	21	32	2	4	1	2	1	72
Community facilities	42	11	10	11	10	21	10	115
Accomodation	4	2	1		3	3	3	16
Trade	3		1	1	1	4		10
Infrastructure	8	2	1	2	1	1	2	17
Craft sphere	2		1					5
Schools	1	72	45	77	60	69	30	464

New cooperatives



- New task field: business consulting, IT-service, accountancy, laboratory operation, quality control, education and further education, waste disposal, recycling, environment protection.
- Main points:
- ✓ Generation and supply of energy
- ✓ Healthcare system
- Cooperatives are suitable for different industry structures www.genossenschaften.de











Important data of the cooperative organization

	Number	Balance sum	Members
Credit cooperative	1.0471	788 billion €	18,02 m.
Central banks and affiliated companies of cooperative financial networks	11	534 billion €	
	Number	Turnover	Members
Consumer, service and agricultural cooperatives of Raiffeisen including headquarters	2.3161	66 billion €	1,4 m. ²
Industrial consumer and service cooperatives including headquarters	1.262	117 billion €	0,33 m.
Energy cooperatives	822	1 billion €	0,15 m. ²
Consumer and service cooperatives	310	2 billion €	0,4 m.
Total	5.643		19,4 m. ² ,4







- 1) Among 125 credit cooperatives with commodity trade
- 2) Premilinary data
- 3) Approximate
- 4) Including dual membership

Volksbank and Raiffeisenbank, credit cooperatives

- Approx. 30 million consumers
- 1,047 independent branches of Volksbank and Raiffeisenbank
- 12,770 bank branches
- Approx. 190,000 employees
- Originated credits: 482 billions €
- Deposits: 591 billion €among 200 billion €savings deposits (incl. saving bonds)











Raiffeisen cooperatives

DEULA NIENBURG

- 2,316 consumer, service and agricultural cooperatives
- Turnover 66 billion €in 2014
- 1,565 markets of Raiffeisen (goods for house and garden, pet feed)
- 714 hardware markets
- 850 petrol stations
- 82,000 employees



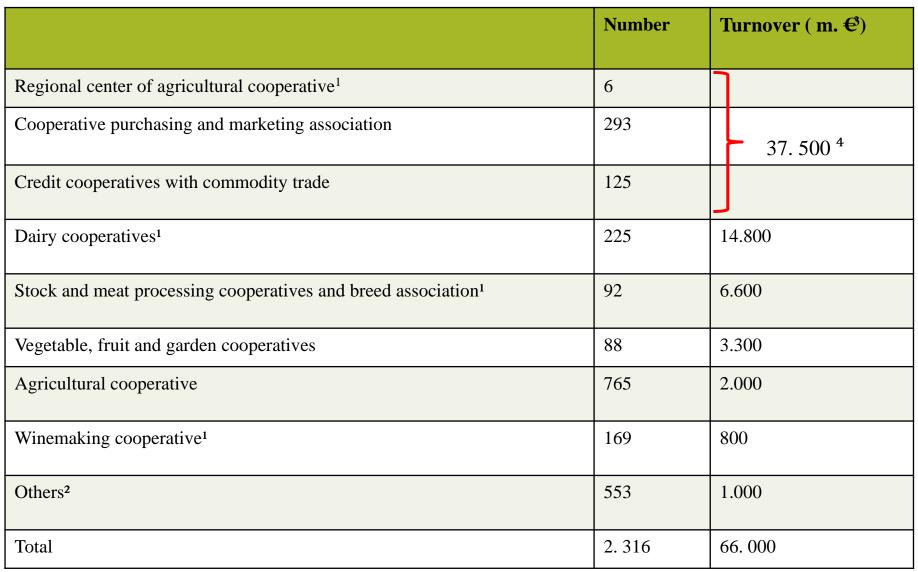








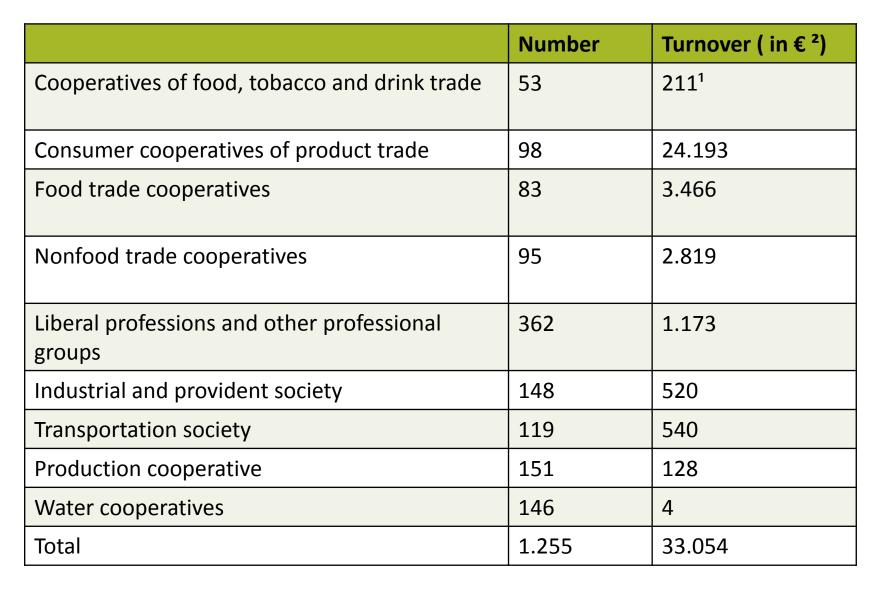
Important data of Raiffeisen 2014





- 1) Including headquarters
- 2) Including headquarters and other members
- 3) Approximate data
- 4) Including sales revenue of subsidiary companies and investments of cooperative association

Leading cooperatives





- 1) The turnover of the EDEKA-Group and the REWE Group is specified in the headquarters.
- 2) Approximate data

Central offices

- 2 headquarters in trade, 5 in craft.
- Turnover 84 billion €in 2014





Consumer cooperatives



- 310 consumer and service cooperatives
- **400,000** members
- Traditional branches: food retail trade
- Other branches: schools, organic food, ambulatory care, media, information technology.



Energy cooperatives



- 822 cooperatives in the sphere of renewable energy
- 150,000 members
- More than 90% of cooperative members are private persons

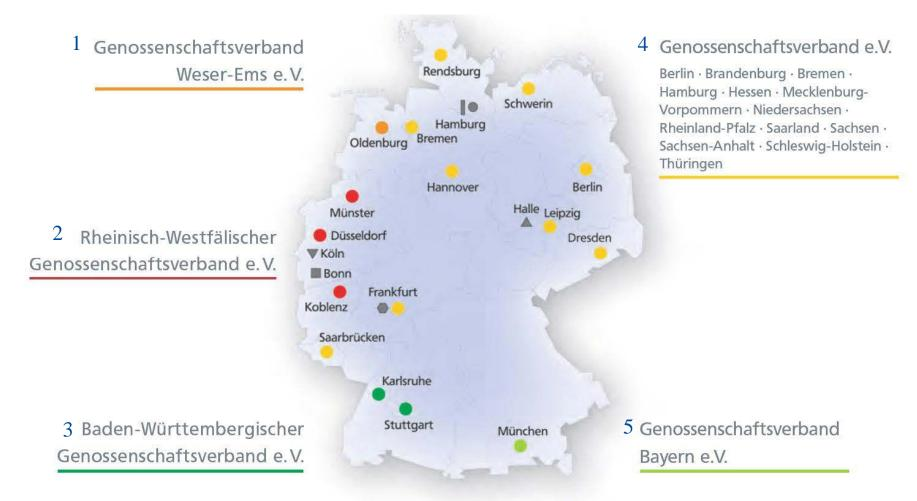






Cooperative associations – regional





- 1.Cooperative association Weser Erns
- 2. Rhine-Westphalia cooperative association
- 3. Baden-Wütternberg cooperative association
- 4. Cooperative association
 Berlin· Brandenburg· Bremen·
 Hamburg· Hesse·
 Mecklenburg-Western
 Pomerania· Lower Saxony ·
 Rhineland Palatinate·
 Saarland · Saxony · Saxony Anhalt · Schleswig-Holstein ·
 Thuringia
- 5. Cooperative association Bavaria



Cooperatives in Europa

DEULA NIENBURG

- 123 m. members
- Min. 160, 000 cooperatives with 5, 4 m. workplaces
- First of all baking industry, insurance sector, agricultural and food retail trade
- Cooperatives Europa representative of cooperatives in Europe
- European associations of cooperative banks
- General association of agricultural cooperatives of European Union (COGECA)





DGRV – world successful consulting



- Support of cooperative organizations, when it has international contacts
- Carrying out of development and consulting projects abroad with great success
- Foundation of self-sustaining cooperatives and their association structure:
- ✓ Financial sector
- ✓ Commercial and SME-sector
- ✓ Agricultural sector



Thank you for your attention



Max-Eyth-Str. 2

D 31582 Nienburg/Weser

Tel.: (+49) 5021 9728-14

Fax: (+49) 5021 9728-10

E-Mail: info@deula-nienburg.de